CLI for WordPress

an introduction

Hollywood WordPress Meetup

Mike Schroder (DH-Shredder) @GetSource - http://www.getsource.net



Who Am I?

- Mike Schroder, a.k.a DH-Shredder, a.k.a. @GetSource
- Third Culture Kid, enjoy Coffee & Sailing
- WordPress Core and wp-cli Contributor
- Happy DreamHost Employee



There are two groups of people.



Those who use the command line



Those who are going to use the command line



Don't be afraid of the CLI.

It's your friend.



Oh, you like the CLI?

wp-cli will make your life better.



Command Line Interface:

A direct, text-based, interface to a computer.



A direct, text-based, interface to your server.

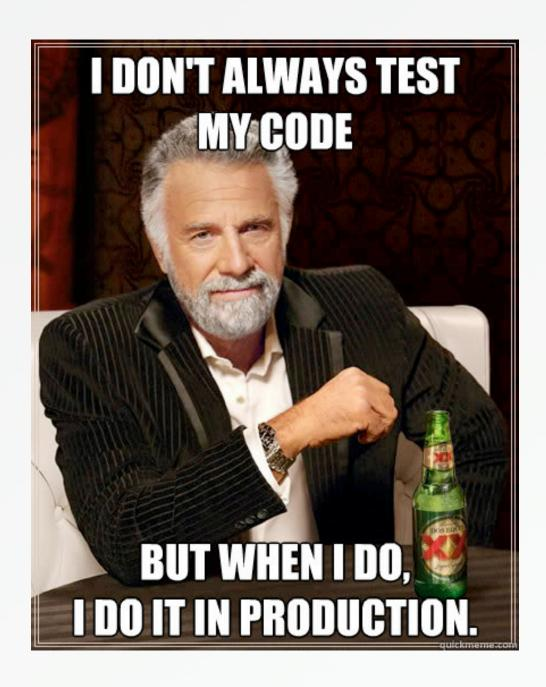


At your host, you'll see this referred to as *SSH*.



Perform operations directly on your server.







```
000
                                                   1. bash
(git:master) +151 macNull:wp-cli mike$ ls
                                    phpunit.xml.dist
                  composer.json
CONTRIBUTING.md
                                                       vendor
                                                       wp-cli-backup.diff
LICENSE.txt
                  features
                                    templates
README.md
                  man-src
                                    tests
bin
                  php
                                    utils
(git:master) +151 macNull:wp-cli mike$ utils/
                   dev-build
                                                         wp-completion.bash
contrib-list
                                      find-php
(git:master) +151 macNull:wp-cli mike$ utils/
                                                          wp-completion.bash
contrib-list
                   dev-build
                                      find-php
(git:master) +151 macNull:wp-cli mike$ vim utils/dev-build
(git:master) +151 macNull:wp-cli mike$ ls -al
total 80
drwxr-xr-x 21 mike staff
                            714 Jul 10 16:14 .
drwxr-xr-x 18 mike staff
                           612 Jun 7 13:23 ...
drwxr-xr-x 17 mike staff
                           578 Jul 10 16:29 .git
-rw-r--r-- 1 mike staff 67 Jul 10 16:14 .gitattributes
          1 mike staff
                            49 Jul 10 16:14 .gitignore
-rw-r--r--
          1 mike staff 1669 Jun 18 12:43 .mailmap
                           294 Jul 10 16:14 .travis.yml
           1 mike staff
           1 mike staff 1567 Jul 10 16:14 CONTRIBUTING.md
           1 mike staff 1440 May 3 08:50 LICENSE.txt
           1 mike staff 1477 Jun 18 12:43 README.md
-rw-r--r--
drwxr-xr-x 4 mike staff
                           136 Jun 18 12:43 bin
          1 mike staff
                           503 Jul 10 16:14 composer.json
-rw-r--r--
drwxr-xr-x 26 mike staff
                            884 Jul 10 16:14 features
drwxr-xr-x 93 mike staff 3162 Jul 10 16:14 man-src
drwxr-xr-x 14 mike staff
                           476 Jul 10 16:14 php
                           253 May 3 08:50 phpunit.xml.dist
-rw-r--r-- 1 mike staff
drwxr-xr-x 19 mike staff
                           646 Jul 10 16:14 templates
                           170 Jun 18 12:43 tests
drwxr-xr-x 5 mike staff
           7 mike staff
                            238 Jul 10 16:29 utils
drwxr-xr-x
                            340 May 24 17:54 vendor
drwxr-xr-x 10 mike staff
          1 mike staff 3671 May 2 17:26 wp-cli-backup.diff
(git:master) +151 macNull:wp-cli mike$
                 961 A
0
        bash
                             bash
                                      32
```



Why would I use the CLI?



Efficiency! Get things done faster.



Copying a WordPress install in SFTP?



-5 Minutes+



Copying a WordPress install in SSH?



-10 Seconds



What else can I do?



Deploy your site.



On-server file editing.



Plugin and theme installation or updates.



Commands and Arguments

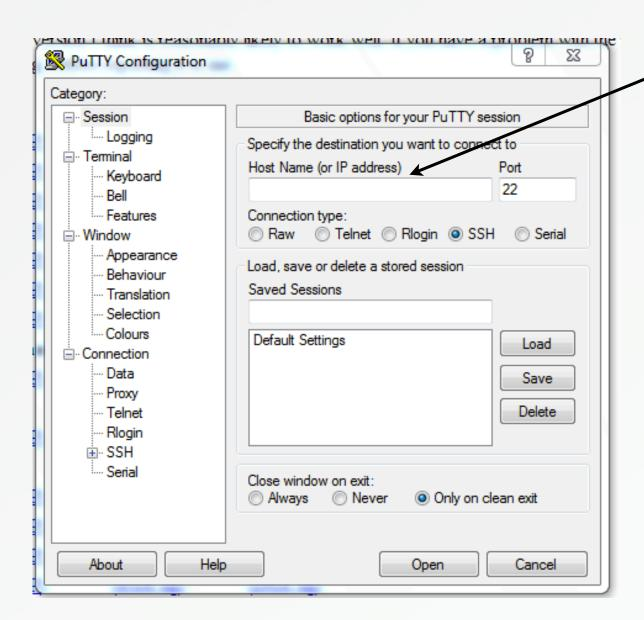
\$ cmd <required arg> [optional arg]



Windows Instructions:

- Install Putty: http://bit.ly/y99vUd







Mac Instructions:

Open Terminal, then:

\$ ssh [user@]<your_host_address>



What are some basic commands?



List files

\$ ls [-a] [location]

-a for all files, including hidden



Change directory

\$ cd <location>

Use ~ for home.

. . / to go up a directory.



Copy files

\$cp [-r] <source> <dest>

-r copies recursively.



Remove files

\$ rm [-r] <location>

-r removes recursively.



Move files or directories

\$ mv <source> <dest>



Download files

\$ wget <http://somesite/that.zip>



Unzip files

\$unzip <location.zip>



WordPress specific CLI operations: WP-CLI



Super-cool Open Source tool to manage WordPress



Headed up by Cristi Burcă (scribu) and Andreas Creten



Uses WordPress itself to perform operations



Automation!



What can I do with it?







No, Really.



Update WordPress

\$ wp core update



Install a Theme

\$ wp theme install <slug>



Change Theme

\$ wp theme activate <slug>



Backup your Database

\$ wp db export [filename]



Update Plugins

\$ wp plugin update-all



Update Themes

\$ wp theme update-all



What do I need to run it?

- SSH access to your WordPress install's directory
- PHP 5.3+
- WordPress 3.3+
- Enough RAM for shell processes to run WordPress
- Easiest on Linux & MacOS



Okay. Got that covered. How can I get this Awesomeness?



Install WP-CLI

Full Instructions at http://wp-cli.org

In short, from the root of your user: curl http://wp-cli.org/installer.sh | bash



If you're local and have sudo:

sudo utils/dev-build



Otherwise, add an alias (.bashrc/.bash_profile)

alias wp='/home/user/wp-cli/src/bin/wp';



In ~/.bash_profile:

```
if [ -f ~/.bashrc ]; then
  source ~/.bashrc
fi
```

(http://www.joshstaiger.org/archives/2005/07/bash_profile_vs.html)



You've got it installed?

Let's dig deeper.



WP-CLI is extensible.



Add your own directly

wp-cli/php/commands/community/cmd_name.php



Or, define in your plugins.

```
if ( defined('WP_CLI') && WP_CLI ) {
  include( PLUGIN_DIR . '/lib/wp-cli.php' );
}
```




Sample Backup Plugin:

http://getsource.net/2012/10/wp-cli-awesomeness-in-vancouver



This is just a start.







Resources!

- http://wp-cli.org
- http://files.fosswire.com/2007/08/fwunixref.pdf
- http://getsource.net/2012/10/wp-cli-awesomeness-in-vancouver/
- http://wp.tutsplus.com/tutorials/using-wp-cli-for-fun-and-profit/
- http://halfelf.org/2012/command-line-wp/
- http://www.joshstaiger.org/archives/2005/07/bash_profile_vs.html

Mike Schroder (DH-Shredder)
@GetSource - http://www.getsource.net

